MASTERCLASS®

— KITCHENS—

The Timeless Collection



Contents

C
1(
12
34
70
100
128
144
156
188
194
204
206

Established 1975 and Made in the UK

We have come a long way since we started our journey almost 50 years ago and we are extremely proud of our heritage. What began as a one-man start up using second-hand machinery to manufacture furniture for friends and family, has now evolved into a successful second generation business, with an 80,000 sq. ft. factory and over 250 members of staff.

We believe that you shouldn't have to compromise when it comes to your dream kitchen, that's why our attention to detail and passion for what we do has helped shape our unique and quintessential range of furniture that we offer our customers today.







Award Winning Kitchens

With over 16,000 different cabinet configurations and such a wide and varied range of furniture to choose from, it's no wonder we have picked up some awards along the way.

Choice is at the heart of every Masterclass kitchen design and with 24 ranges, 64 colours and 360 possible combinations to choose from, the journey to creating your dream kitchen begins here...

It Starts with a Conversation

We only supply our furniture through a network of approved and appointed kitchen specialists, who have the knowledge and skills to ensure you get the very best from your Masterclass Kitchen.

They will ask you to complete a kitchen wish list to highlight all of the things you ideally want from your new kitchen, before creating a design that's right for you, your lifestyle and your budget. Masterclass Kitchens are individually manufactured for each and every one of our customers, so it is unique to you and your individual space.

Find your nearest showroom using our website.





Where Memories are Made

The kitchen is so much more than just a place to cook. It has fast become the heart of the home and the hub of family life.

Whether it's enjoying breakfast on a sunny morning, relaxing with mid-afternoon tea, or catching up on the day's events sharing a meal with family and friends, your Masterclass Kitchen will create memories that will last a lifetime and we hope they will be good ones.

Don't forget to share your very best memories with us on social media.











Get the look

With ever changing trends and so many different things to take into consideration, we have carefully set out to create a brochure that is full of inspiration and design ideas, which will allow you to discover your dream kitchen.

To achieve your desired look, let us walk you through a variety of combinations that bring together colour, texture and design elements in ways that will set your kitchen apart. After all, we have spent nearly 50 years honing our craft and perfecting our range. Rest assured, you are in safe hands.

Within each colour palette, seamlessly move from classic shakers to modern flat slab-styled kitchens. You can then select the perfect storage and design features for your kitchen from the Signature & Living Collections at the back of the brochure.

Let's talk about colour...

CHOOSING YOUR PERFECT COLOUR, TEXTURE AND FINISH

We have created a diverse colour palette that allows you to reflect your personality within your new kitchen.

- Step 1 Our Warm and Cool colour palettes offer you the perfect starting point for your journey. Choose to design a neutral scheme by mixing, matching or contrasting your favourite warm or cool colour tones, or alternatively, style your kitchen using your favourite base colour and add an accent colour, textured finish, or both to pack a punch.
- Step 2 Be bold and embrace your favourite accent colour, which will add a real sense of flair and excitement into your design. It's a perfect way to personalise your new kitchen and ensure your kitchen stands out from the crowd.
- Step 3 Finally, choose to add another dimension to the kitchen by introducing a textured element to the design such as stone, marble, timber or a metallic effect finish, which will add a real sense of glamour. A number of these are also available as matching work surfaces, splashbacks and upstands, as shown in the range finder at the back of the brochure.









Step 3 *Add some texture*












Striking Stones and Marbles











SILVER OXIDE COPPER OXIDE

PORCELANA GOLD Striking Stones and Marbles


PORCELANA SILVER

URBAN SUEDE


LEVANTE MARBLE

CARRARA MARBLE

Magical Metallics



















BRASS

MIDNIGHT PIETRA

RUSTIC LEATHER

ALUMINIUM

TITANIUM

BRONZE

COPPER

Warming Woods



ALASKAN OAK



















PORTLAND OAK HENLEY OAK Warming Woods





NATURAL OAK

FARMHOUSE OAK

11

Explore... Glorious Greens

CURIOUS ABOUT HOW TO MAKE THIS TRENDY HUE WORK FOR YOUR SPACE? LOOK NO FURTHER. THIS PALETTE PROVES THAT GREEN IS ONE OF THE MOST VERSATILE COLOUR OPTIONS THERE IS!

BISCUIT SAGE GREEN

NEW FOREST

PINE GREEN

HUNTER GREEN



Bloomsbury Sage Green SILK PAINTED SLIM SHAKER DOOR

Bloomsbury Olive
SILK PAINTED SLIM SHAKER DOOR

Milano Carrara Marble stone effect worktop and splashback







Bloomsbury Sage Green SILK PAINTED SLIM SHAKER DOOR

Bloomsbury *Olive*SILK PAINTED SLIM SHAKER DOOR









Portland Oak



Marlborough Hunter Green SILK PAINTED SHAKER DOOR

Marlborough Farringdon Grey SILK PAINTED SHAKER DOOR

Milano Levante Marble
STONE EFFECT WORKTOP AND SPLASHBACK









Kensington *Pine Green*PAINT EFFECT FIVE-PIECE SLIM SHAKER DOOR



Milano Levante Marble
STONE EFFECT WORKTOP AND SPLASHBACK



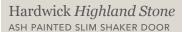








Hardwick New Forest
ASH PAINTED SLIM SHAKER DOOR











Portland Oak



Hardwick New Forest
ASH PAINTED SLIM SHAKER DOOR

Hardwick *Highland Stone*ASH PAINTED SLIM SHAKER DOOR









Sutton New Forest SILK FLAT SLAB DOOR

Lumina Highland Stone HIGH GLOSS FLAT SLAB DOOR



Ligna Florence Oak
wood effect worktop

Metalix Copper









Oxwich New Forest
GRAINED PAINTED FLAT SLAB DOOR

Oxwich Farringdon Grey GRAINED PAINTED FLAT SLAB DOOR







Be Inspired by our Real Kitchens

Take a look at how this customer used Glorious Green in their kitchen scheme. As seen in **Good Homes Magazine.**

Visit our website to see more inspirational Real Kitchens.















Explore... The Warm Palette

THE WARM PALETTE IS THE PERFECT STARTING POINT TO CREATE A PLEASANT AND STYLISH DESIGN. MIX COLOURS SUCH AS HIGHLAND STONE AND LAVA TO CREATE A NEUTRAL, YET STRIKING LOOK WITHIN A STATEMENT TWO-TONE KITCHEN. ALTERNATIVELY, CHOOSE A BASE TONE AND THEN LAYER WITH ONE OF OUR MORE VIBRANT COLOURS AND ADD TEXTURE TO GIVE A BOLD, YET COHESIVE LOOK.

IVORY

HERITAGE GREY

HIGHLAND STONE

FARRINGDON GREY

SUNSET

STONE GREY

LAVA

BURNT UMBER



Hardwick *Lava*ASH PAINTED SLIM SHAKER DOOR

Hardwick *Highland Stone*ASH PAINTED SLIM SHAKER DOOR

Milano Levante Marble
MARBLE EFFECT WORKTOP

Tuscan Walnut









Hardwick *Lava*ASH PAINTED SLIM SHAKER DOOR

Hardwick Highland Stone
ASH PAINTED SLIM SHAKER DOOR

Milano Levante Marble

MARBLE EFFECT WORKTOP

Tuscan Walnut





The Signature Collection

Cocktail Cabinet
IN TUSCAN WALNUT





Kensington Highland Stone
PAINT EFFECT FIVE-PIECE SLIM SHAKER DOOR

Milano Levante Marble
MARBLE EFFECT WORKTOP

Portland Oak
CABINETRY







Carnegie Heritage Grey
ASH PAINTED SHAKER DOOR

Carnegie Stone Grey
ASH PAINTED SHAKER DOOR















Padstow Highland Stone MATT FIVE-PIECE SHAKER DOOR











Solva Farringdon Grey ASH PAINTED SHAKER DOOR



Milano Levante Marble
MARBLE EFFECT WORKTOP

Portland Oak
CABINETRY













Amalfi *Sunset* smooth lacquered flat slab door









Sutton Burnt Umber SILK FLAT SLAB DOOR



Sutton Highland Stone SILK FLAT SLAB DOOR

Milano Arctic Frost
STONE EFFECT DOOR AND WORKTOP











Hampton Highland Stone SILK PAINTED FLAT SLAB DOOR

Marlborough *Lava*SILK PAINTED SHAKER DOOR













Lumina Highland Stone HIGH GLOSS FLAT SLAB DOOR













Sutton Highland Stone SILK FLAT SLAB DOOR















Sutton Farringdon Grey SILK FLAT SLAB DOOR









Sutton Farringdon Grey SILK FLAT SLAB DOOR





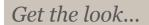
Ligna Florence Oak

WOOD EFFECT WORKTOP AND
FLOATING SHELVING

Metalix *Brass* splashback







Sutton Farringdon Grey
SILK FLAT SLAB DOOR








































Explore... Blissful Blues

PERFECT WHEN USED AS AN ACCENT, BLISSFUL BLUES CAN ADD DRAMA WHEN MIXED WITH WOODGRAIN AND STONE FINISHES, SUCH AS LIGNA AND MILANO. ENHANCE THE NATURAL APPEAL OF A PROPERTY BY OPTING FOR WINDSOR BLUE, OXFORD BLUE OR MOONLIGHT BLUE AND REALLY MAKE A STATEMENT!

LIGHT BLUE

POWDER BLUE

COASTAL MIST

WINDSOR BLUE

HEATHER SLATE

OXFORD BLUE

INKWELL

MOONLIGHT BLUE



Hatfield *Moonlight Blue*PAINT EFFECT CLASSIC SHAKER DOOR

Hatfield *Highland Stone*PAINT EFFECT CLASSIC SHAKER DOOR

Milano Arctic Frost STONE EFFECT WORKTOP WITH MATCHING UPSTANDS

Portland Oak
CABINETRY

Ligna Mayfield Oak
wood effect worktop





Hatfield Moonlight Blue
PAINT EFFECT CLASSIC SHAKER DOOR

Hatfield *Highland Stone*PAINT EFFECT CLASSIC SHAKER DOOR

Milano Arctic Frost
STONE EFFECT WORKTOP WITH
MATCHING UPSTANDS

Portland Oak

Ligna *Mayfield Oak*wood effect worktop









Solva Coastal Mist

Solva Scots Grey
ASH PAINTED SHAKER DOOR









Solva *Coastal Mist*

Solva Scots Grey
ASH PAINTED SHAKER DOOR











The Signature Collection

Cocktail Cabinet
IN PORTLAND OAK







Padstow Moonlight Blue MATT FIVE-PIECE SHAKER DOOR







The Signature Collection

Kitchen Pantry
IN TUSCAN WALNUT



Ashbourne Windsor Blue ash painted shaker door

Ashbourne White
ASH PAINTED SHAKER DOOR











The Signature Collection

Kitchen Pantry
IN PORTLAND OAK



Hardwick Oxford Blue
ASH PAINTED SLIM SHAKER DOOR


Hardwick Farringdon Grey ASH PAINTED SLIM SHAKER DOOR

Milano Levante Marble
MARBLE EFFECT WORKTOP AND UPSTAND











Hardwick Oxford Blue
ash painted slim shaker door







Marlborough *Coastal Misi* silk painted shaker door

Marlborough White SILK PAINTED SHAKER DOOR













Sutton Heather Slate SILK FLAT SLAB DOOR

Milano Carrara Marble

MARBLE EFFECT WORKTOP AND

MATCHING SPLASHBACK

Sutton Scots Grey
SILK FLAT SLAB DOOR

Ligna Mayfield Oak wood effect worktop

Metalix *Brass* splashback and matching handles









Roma Oxford Blue SILK PAINTED J-PULL DOOR

Roma Scots Grey
SILK PAINTED J-PULL DOOR

Milano *Silver Shadow* stone effect worktop

Ligna *Mayfield Oak* wood effect shelving









Sutton Heather Slate SILK FLAT SLAB DOOR



Milano Levante Marble
MARBLE EFFECT WORKTOP AND
MATCHING SPLASHBACK

Ligna Washed Oak
WOOD EFFECT FLAT SLAB DOOR

Metalix Aluminium

SPLASHBACK AND MATCHING HANDLES









Be Inspired by our Real Kitchens

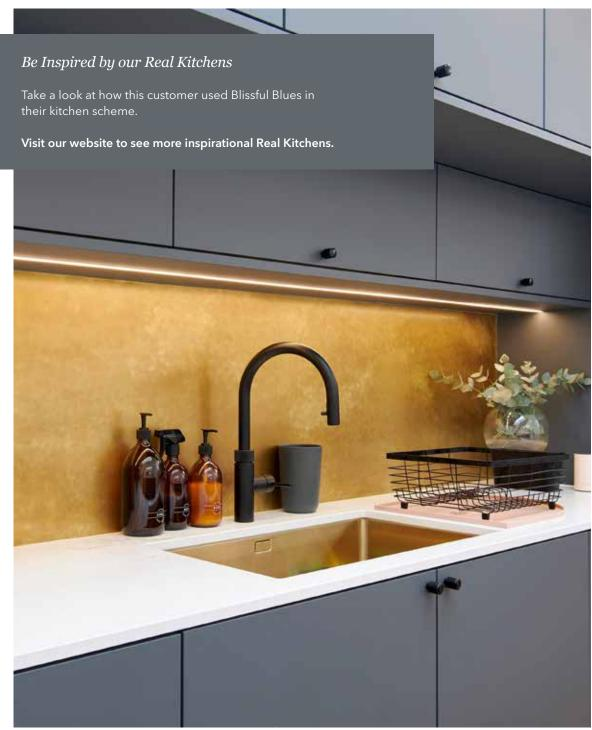
Take a look at how this customer used Blissful Blues in their kitchen scheme.

Visit our website to see more inspirational Real Kitchens.













Explore... The Cool Palette

THE COOL PALETTE IS FABULOUSLY VERSATILE AND LENDS ITSELF TO MANY DIFFERENT LOOKS. MAKE A REAL STATEMENT AND CHOOSE TO GO SUPER DARK OR CONSIDER SCOTS GREY, MIXED WITH A TEXTURED FINISH SUCH AS MILANO LEVANTE MARBLE, FOR A CALM AND COOL IMPACT!





Marlborough *Dust Grey* silk painted shaker door



Marlborough Light Grey SILK PAINTED SHAKER DOOR









Ashbourne *Dust Grey* ash painted shaker door

Ashbourne Light Grey
ASH PAINTED SHAKER DOOR







Sutton Light Grey
SILK FLAT SLAB DOOR
















Lumina Graphite



















Sutton Dust Gre






Amalfi Onyx smooth lacquered flat slab door










Amalfi Onyx
SMOOTH LACQUERED FLAT SLAB DOOR













Larna Graphite
PAINT EFFECT FLAT SLAB DOOR

Madoc *Tuscan Walnut* wood effect flat slab door

Milano Carrara Marble
MARBLE EFFECT WORKTOP







Roma Light Grey
SILK PAINTED J-PULL DOOR



Roma White
SILK PAINTED J-PULL DOOR









Italia *White* HIGH GLOSS J-PULL DOOR

Italia Light Grey
HIGH GLOSS J-PULL DOOR









Lumina Light Grey
HIGH GLOSS FLAT SLAB DOOR










Be Inspired by our Real Kitchens

Take a look at how this customer used The Cool Palette in their kitchen scheme.















Explore... Ravishing Reds

CONSIDER A SOFT SHADE THAT EXUDES WARMTH, SUCH AS AUTUMN BLUSH, OR GO FOR SOMETHING COMPLETELY DIFFERENT AND OPT FOR A HINT OF CLARET TO ADD A SPLASH OF WARM COLOUR TO YOUR NEW KITCHEN SCHEME.

CLARET



Bloomsbury Vintage Rose SILK PAINTED SLIM SHAKER DOOR









Solva Vintage Rose

Solva *Graphite*ASH PAINTED SHAKER DOOR

Solva Scots Grey
ASH PAINTED SHAKER DOOR

Milano Levante Marble
MARBLE EFFECT WORKTOP









Sherborne Claret
ASH PAINTED SHAKER DOOR

Sherborne Scots Grey
ASH PAINTED SHAKER DOOR







Carnegie Claret
ASH PAINTED SHAKER DOOR

Carnegie Scots Grey
ASH PAINTED SHAKER DOOR

Milano Arctic Frost STONE EFFECT WORKTOP

Portland Oak
CABINETRY



Sutton *Autumn Blush* silk flat slab door

Sutton Highland Stone SILK FLAT SLAB DOOR











Hampton Vintage Rose
SILK PAINTED FLAT SLAB DOOR



Hampton Scots Grey
SILK PAINTED FLAT SLAB DOOR

















Be Inspired by our Real Kitchens

Take a look at how this customer used Passionate Pinks in their kitchen scheme. As seen in **Good Homes Magazine.**

Visit our website to see more inspirational Real Kitchens.











Explore... Powerful Purples

INJECT PERSONALITY INTO YOUR DESIGN BY CONSIDERING WISTERIA OR MULBERRY. THE PERFECT COMBINATION TO WARM OR COOL GREYS. POWERFUL PURPLES ARE A COMFORTING YET SUBTLE TONE THAT WILL ADD CHARM AND A BIT OF FUN TO YOUR NEW KITCHEN.

MULBERRY



Ashbourne Mulberry ASH PAINTED SHAKER DOOR

Ashbourne *Graphite*ASH PAINTED SHAKER DOOR



















Hardwick *Mulberry*ASH PAINTED SLIM SHAKER DOOR

Hardwick *Wisteria*ASH PAINTED SLIM SHAKER DOOR

Hardwick Light Grey
ASH PAINTED SLIM SHAKER DOOR







Sherborne Mulberry ASH PAINTED SHAKER DOOR



Sherborne *Highland Stone* ASH PAINTED SHAKER DOOR










Hampton Mulberry
SILK FLAT SLAB PAINTED DOOR











Melrose *Wisteria*Inframe effect flat slab door





Melrose *Lava*Inframe effect flat slab door









Beauty is more than skin deep

Quintessentially Masterclass, The Signature Collection is so much more than a range of highly desirable and iconic pieces of furniture. It is a lifestyle choice, committed to giving you the best possible experience when selecting what goes into your new kitchen.

A range of innovative and iconic, design-led storage solutions that are not only practical but beautifully bespoke in appearance. Which one will be your favourite?



The Cocktail Cabinet

The Connery evokes a sense of glamour and occasion. A timeless feature and a jewel of the kitchen, the cocktail cabinet will always be a true classic.

- ✓ Perfect for the committed cocktail connoisseur and party host
- ✓ Included internal lighting, as standard
- ✓ 1970mm height option



✓ Lifetime guarantee on all Blum moving parts

Width Options

500MM (SLIMLINE)

600MM (SLIMLINE)

800MM

900MM

1000MM

${\it Colour\ Options}$















The Chef's Pantry

A quintessential storage feature that can be personalised to your needs, The Hathaway will quickly become your best friend in the kitchen.

- ✓ Perfect for the keen chef that needs all their store cupboard essentials in one easy-to-reach space
- ✓ 1970mm and 2150mm height options



✓ Lifetime guarantee on all Blum moving parts

Width Options

400MM (SLIMLINE) 500MM (SLIMLINE) 600MM (SLIMLINE)

Colour Options









The Lansbury

The Corner Pantry

A twist on the classic corner pantry, The Lansbury is a stand-out feature that will assist you with all of your organisational needs.

- ✓ Perfect for a busy lifestyle that requires maximum storage space
- ✓ Consider your perfect walk-in pantry available in all of our cabinet colour options to match your kitchen design perfectly
- ✓ Included internal lighting, as standard



✓ Lifetime guarantee on all Blum moving parts

Height Options

1970MM

2150MM

${\it Colour\ Options}$

11 CABINET COLOURS









Internal Drawer Larder

If you want the ultimate kitchen storage, look no further than SpaceTower. One of the main benefits is the easy access from every angle – you can reach every item with complete ease. Perfect for the modest kitchen that needs to maximise storage space.

- ✓ Included internal lighting, as standard
- ✓ 1825mm, 1970mm, 2150mm height options



✓ Lifetime guarantee on all Blum moving parts

Width Options

300MM (SLIMLINE)

400MM (SLIMLINE) 500MM (SLIMLINE)

600MM (SLIMLINE)

800MM

900MM

1000MM

${\it Colour\ Options}$















The Pull-Out Larder

A storage system that is strong, versatile and flexible. MagnaSpace will carry vastly more weight than alternative wirework systems and suit the needs of the most demanding of spaces and the most discerning of customers.

- ✓ Perfect for the meticulous organiser who desires all their essentials to be in one, easy to reach place
- √ 1250mm, 1825mm, 1970mm, 2150mm tall height options



✓ Lifetime guarantee on all Blum moving parts

Base and Tall Width Options

150MM (BASE ONLY)	300MM	400MM
500MM	600MM	

${\it Colour\ Options}$















LINEAPLUS

Widest Drawer and Wall Units

Create a stunning modern design with our widest ever cabinets. Available up to 2 meters wide, Linea base and lift up wall cabinets allow you to create an individual stand out design within your kitchen. LineaPlus are the widest, deepest drawers on the market. They have to be seen to be believed!

✓ Available ranges: Amalfi, Deco, Hampton, Larna, Ligna, Lumina, Madoc, Melrose, Sutton. *Metalix and Milano are available up to 1.2m wide*



✓ Lifetime guarantee on Blum all moving parts

Width Options

1200MM

1600MM

1800MM

2000MM


Linea Drawer Box Options




















Integrated Bin System

The VelaBin is sure to make light work of your kitchen waste. Featuring an efficient carbon bio filter lid* that prevents any unwanted odours from escaping and the beautiful finish means that there is no unsightly wirework to be seen.

- ✓ Perfect for the waste conscious household
- ✓ Boasts the heaviest load and largest capacity on the market



✓ Lifetime guarantee on all moving parts


*Not available as standard with the 600mm 64L bin system.

Width Options

400MM	500MM	600MM
600MM (EXTRA DEEP)	700MM	800MM

Drawer Box Options













The Breakfast Dresser

The key features you must know about our breakfast dresser:

- ✓ Integrated drawer for coffee pods, teaspoons, teabags and other morning essentials
- ✓ Enough space to include your favourite coffee machine
- ✓ Hook your favourite mugs and cups into place, so they are always accessible
- ✓ 340mm deep
- ✓ Included internal lighting, as standard
- ✓ Bi-fold doors



✓ Lifetime guarantee on all Blum moving parts

Height Options

1210MM

FOR 40MM WORKTOPS **1220MM** FOR 30MM WORKTOPS

1230MMFOR 20MM
WORKTOPS

1250MM FOR STANDALONE USE

Width Options

600MM

WITH TWO BI-FOLD DOORS 1200MM WITH FOUR BI-FOLD DOORS

Cabinet Colour Options















The Bar Dresser

The key features you must know about our bar dresser:

- ✓ Two-tier bottle shelves, perfect for displaying your favourite drinks
- ✓ Hanging wine glass storage
- ✓ Mirrored-effect back and glass shelf
- ✓ 340mm deep
- ✓ Included internal lighting, as standard
- ✓ Bi-fold doors



✓ Lifetime guarantee on all Blum moving parts

Height Options

1210MM

FOR 40MM WORKTOPS

1220MM FOR 30MM WORKTOPS

1230MM FOR 20MM WORKTOPS

1250MM FOR STANDALONE USE

Width Options

600MM

WITH TWO BI-FOLD DOORS

1200MM WITH FOUR BI-FOLD DOORS

Cabinet Colour Options















The Display Dresser

The key features you must know about our display dresser:

- ✓ Three glass shelves
- ✓ Mirrored-effect back
- ✓ 340mm deep
- ✓ Included internal spot lighting, as standard
- ✓ Bi-fold doors



✓ Lifetime guarantee on all Blum moving parts

Height Options

1210MM

FOR 40MM WORKTOPS **1220MM** FOR 30MM WORKTOPS

1230MMFOR 20MM
WORKTOPS

1250MM FOR STANDALONE USE

Width Options

600MM

WITH TWO BI-FOLD DOORS **1200MM**WITH FOUR
BI-FOLD
DOORS

Cabinet Colour Options















Cabinets with Bi-Fold Doors

Cabinets with bi-fold doors are both a design statement and a practical addition to any kitchen space. Having doors that don't protrude into walking spaces is a luxurious feature when you're tight on space. Throw open the doors to new possibilities with bi-fold door options and you'll never need to compromise on style with our comprehensive offering.

- ✓ Perfect for tight spaces and a minimalist design
- ✓ Available in base cabinets, wall cabinets, tall cabinets and corner cabinet options



✓ Lifetime guarantee on all Blum moving parts







Wall and Base Bi-Fold Cabinets

FIVE WIDTH OPTIONS

Tall Bi-Fold Larder Cabinets

FIVE WIDTH OPTIONS

THREE HEIGHT OPTIONS

Cabinets with Sliding Doors

Our sliding door cabinets are a great alternative to standard doors. The side-to-side mechanism stops doors protruding into walking spaces and soft close makes them a pleasure to use. They come with the benefit of internal lighting for added practicality and a wow factor that will bring a unique look to your home.

- ✓ Perfect for tight spaces and a minimalist design
- ✓ Included internal lighting, as standard
- ✓ Available ranges: Larna, Deco, Madoc, Milano and Ligna



✓ Lifetime guarantee on all Blum moving parts

Height Options

288MM

360MM

575MM

720MM

Width Options

1200MM

1600MM

1800MM

2000MM



Three Drawer Finish Options

The key features you must know about our drawer options:

- ✓ Portland Oak, Tuscan Walnut and Legrabox R-Design options hold 40kg in a standard drawer and 70kg in a pan drawer
- ✓ Feather light glide with soft-close as standard



✓ Lifetime guarantee on all Blum moving parts













Eleven Cabinet Colour Options



TUSCAN

WALNUT



PORTLAND

Freestanding Island Options

















Utility and Laundry Room Organisation

Whilst the kitchens are the heart of our homes, utility rooms provide a practical workstation for the house, a dedicated area for laundry and space for other messy household chores. A well-planned utility room caters for washing baskets, ironing boards and vacuum cleaners. Our brand-new internal divider with dedicated ironing board storage ensures everything is perfectly stored when not in use.

- ✓ Dedicated ironing board storage
- ✓ Available for 500mm and 600mm cabinet widths
- ✓ Available for 1970mm and 2150mm larder heights



✓ Lifetime guarantee on all Blum moving parts

Visit our website to find out more.







Utility and Laundry Room Organisation

A Boot Room is an elegant transition from outdoors to indoors. Having a dedicated space ensures that you and your family's outdoor apparel remains at the ready within a moment's notice of a new outdoor adventure.

Available in our full palette of painted kitchen colours, as well as many of our other popular ranges, this really is a fabulous way of adding a little more luxury to your home, whilst seamlessly connecting the kitchen and utility areas.

Visit our website to find out more.







Classic Design Features















Classic Design Features













Modern Design Features













Modern Design Features













The fiving Collection

Enhance your home

The Living Collection is a range of freestanding furniture that enables you to connect seamlessly and complement the furniture between your kitchen and other areas of your home. It is all about creating your own style, perfect for multifunctional, family homes that embody today's demand for open plan living.

The Living Collection

Classic Configurations

Extend our timeless, classically styled kitchen furniture into your living spaces with our Classic freestanding furniture collection. Available in our Hampton, Marlborough or Melrose silk finish doors - you'll be spoilt for choice with our carefully selected palette of 25 painted colours.

Choose from the following width options: 500mm, 600mm, 800mm, 900mm, 1000mm, 1200mm (2 x 600mm drawers), 1500mm (3 x 500mm)







Freestanding Options



OPEN COFFEE TABLE (HEIGHT 478MM)



COFFEE TABLE (HEIGHT 478MM)



SIDE TABLE (HEIGHT 766MM)



SIDEBOARD (HEIGHT 766MM)





SIDEBOARD WITH MEDIA SHELF



MID HEIGHT DRESSER TALL DRESSER WITH OPEN SHELVES 190 (HEIGHT 1396MM) (HEIGHT 1702MM)



MID-HEIGHT DRESSER (HEIGHT 1396MM)



TALL DRESSER WITH **OPEN SHELVES** (HEIGHT 1702MM)

Colour Options



The Living Collection

Modern Configurations

Create a seamlessly sleek look throughout your home with our modern freestanding furniture. Our modern configurations are available in six of our wonderful modern doors - Deco, Larna, Ligna (Mayfield Oak only), Lumina, Madoc and Sutton.

Choose from the following width options: 500mm, 600mm, 800mm, 900mm, 1000mm, 1200mm $(2 \times 600 \text{mm drawers}),$ 1500mm (3 x 500mm)



PORCELANA SILVER

PORCELANA

GOLD



HENLEY OAK PORTLAND OAK MAYFIELD OAK TUSCAN WALNUT DRIFTWOOD



Freestanding Options



COFFEE TABLE



SIDEBOARD



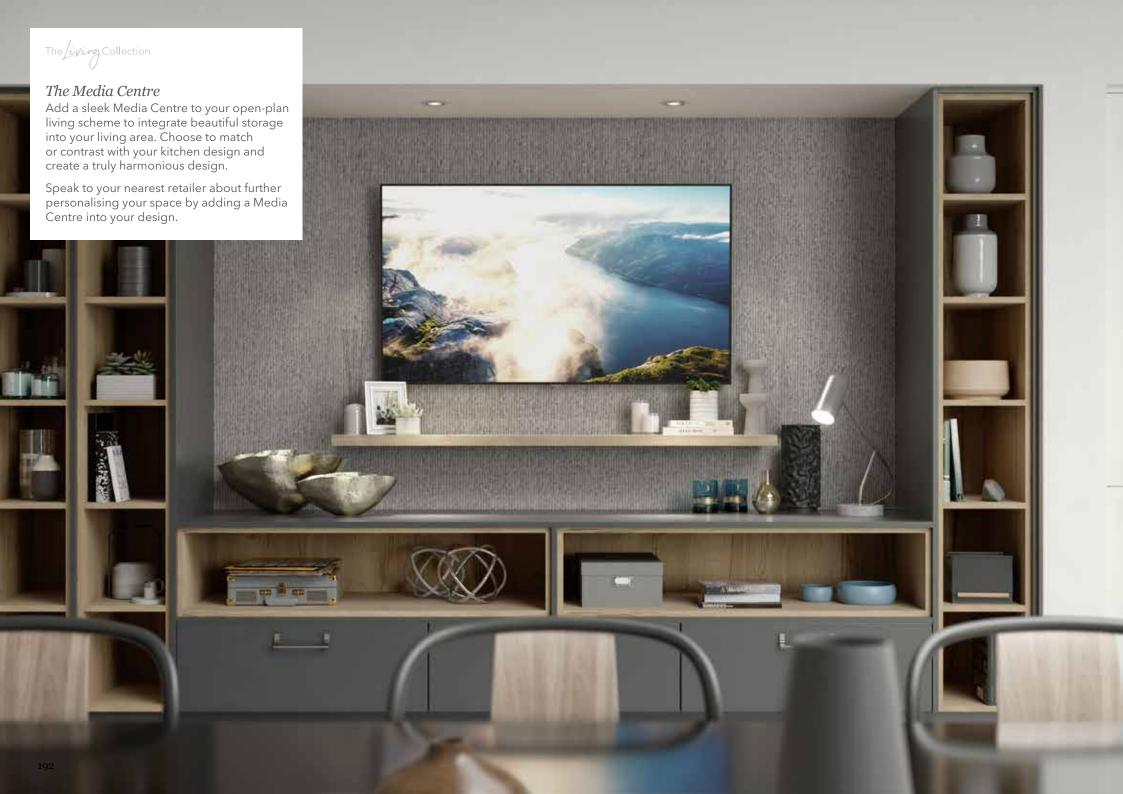
SIDEBOARD WITH MEDIA SHELF

Colour Options



RECLAIMED OAK URBAN SUEDE

SILVER OXIDE COPPER OXIDE



Choose boldly. Why not?

We have taken you on a journey of colour, texture and finish. Along the way, we have explored how to mix and match different shades to create design statements that are personal to you. Maybe you've already found your winning colour combination. Was it our Warm Greys that caught your attention, or did you perhaps find yourselves captivated by our Blissful Blues?

There's no need to worry if you haven't yet found the dream combination to stop you in your tracks. The following pages will allow you to view all of our kitchen ranges, from Modern to Classic, as well as the compelling colour and texture options we have available.

Choose your colour. Choose your finish. Choose Masterclass.

Larna



- MFC flat slab door
- Horizontal grain paint effect to front and back of door
- 1mm ABS edging
- 18mm thick flat slab door



SCOTS GREY



LIGHT GREY









STONE GREY GRAPHITE





- MFC flat slab door
- 18mm thick with matching decor front and back
- 1mm matching ABS edge











FARMHOUSE OAK

LIGNA ALSO AVAILABLE:

- ✓ Matching splashbacks
- ✓ Matching upstands
- ✓ Matching 40mm cut and edged worktops

Lumina



- 18mm MDF flat slab door
- High gloss acrylic face
- 1mm radius to external edges
- The reverse of the door has a textured finish
- Matching ABS solid edging
- Choose from a matching or 'duo' glass effect edge



WHITE











GREY





STONE GREY



NUTMEG





2/3

Madoc



- MFC flat slab door
- Vertical grain structure to front and back
- 1mm matching ABS edge, PUR glued
- 18mm thick flat slab door















RECLAIMED OAK **URBAN SUEDE**

Sutton



- MDF core flat slab door
- 'Silk' finished cold pressed front face
- 1mm 'Silk' ABS edging
- 1mm soft radius corners and edges
- The door has a matching reverse
- Birch Ply effect edge

















• Doors and drawers 18.5mm



• Choose from a matching or

















Deco



- MFC flat slab door
- 18mm thick with lifelike decor to the front and a smooth back
- 1mm ABS edging





SILVER OXIDE COPPER OXIDE



SILVER



PORCELANA GOLD

Hampton

- MDF slab door
- Painted in a super smooth 'Silk' polyester paint to front, back and all edges
- Doors and drawers 18mm thick



Oxwich

- CAWICH
- MDF slab door
- Painted in a polyester paint to front, back and all edges
- Vertical grain texture
- Doors and drawers 18mm thick



A mal fi

- A smooth, velvet-to-touch, lacquered flat slab door
- 1mm ABS edge
- Melamine finish to the reverse
- Doors and drawers are 18.6mm thick
- Stain resistant and easy to clean



Italia



- MDF slab with J-pull handle design
- 2mm radius to edges
- Over painted in a high gloss finish
- Melamine finish to the reverse
- Doors and drawers are 22mm thick



Melrose



- MDF slab door with small groove detail forming a 28mm wide 'inframe' effect to doors and drawers
- Painted in a super smooth 'Silk' polyester paint to front, back and all edges
- Doors and drawers 18mm thick



6

Milano



- MDF flat slab door
- 18mm frontage decor laminated front and reverse (19.2mm finished size)
- 1mm ABS edging



ARCTIC FROST









MARBLE





CLARET

EARTH STONE STORM CLOUD



PIETRA PIETRA

MILANO ALSO AVAILABLE:

- ✓ Matching splashbacks
- ✓ Matching upstands
- ✓ Matching 20mm cut and edged worktops

Roma



- MDF slab door with J-pull handle design
- Painted in a super smooth 'Silk' polyester paint to front, back and all edges
- Doors and drawers 22mm thick

HERITAGE GREY HIGHLAND **FARRINGDON** WHITE SCOTS GREY LIGHT GREY **DUST GREY GRAPHITE IVORY** STONE GREY STONE GREY LAVA LIGHT BLUE POWDER BLUE COASTAL MIST WINDSOR BLUE OXFORD BLUE **BISCUIT** SAGE GREEN

Metalix



- MDF flat slab door
- 18mm core with silver laminated reverse (19.2mm finished size)
- Laminated front finished with aluminium metallic foil with vertical brushed effect
- 1mm 3D metallic finish edging



METALIX ALSO AVAILABLE:

OLIVE

- ✓ Matching splashbacks
- ✓ Matching upstands

Hatfield



- 22mm thick MDF five-piece shaker with small V joint detail
- Classic moulded frame
- Paint effect woodgrain finish
- Drawer fronts are solid slab design



Kensington



- 22mm thick MDF five-piece slim shaker
- 60mm stiles and rails
- Wrapped door in vertical grained vinyl
- Drawer fronts are solid slab design



Padstow



- 22mm thick MDF five-piece shaker
- 75mm stiles and rails
- Wrapped door with a matt vinyl finish
- Drawer fronts are solid slab design



4

Ashbourne



- 20mm thick square solid Ash frame door with 85mm stiles and rails with an internal mould
- Veneered centre panel
- Grain structure visible through painted surface
- Drawer fronts are a solid slab design

ALSO AVAILABLE IN

✓ A primed option so that you can paint your new kitchen in any colour your heart desires!



Bloomsbury



- 18.5mm MDF door with 60mm slim shaker design
- Painted in a super smooth 'Silk' polyester paint to front, back and all edges
- Drawer fronts are a solid slab design
- Doors and drawers 18.5mm thick



Carnegie



- 20mm thick square solid Ash frame door with 105mm wide stiles and rails and V joint detail to the frame
- Veneered raised and fielded centre panel
- Grain structure visible through painted surface
- Drawer fronts are a traditional slab design

ALSO AVAILABLE IN

✓ Our primed option so that you can paint your new kitchen in any colour your heart desires!



Hardwick



- 20mm thick, solid Ash frame slim shaker door with 75mm stiles and shallow recess Ash veneer centre panel
- Drawer fronts up to 175mm are a solid slab design, drawer fronts 283mm and higher are a shaker design
- Grain structure visible through painted surface

ALSO AVAILABLE IN

✓ Our primed option so that you can paint your new kitchen in any colour your heart desires!



Marlborough



- 20mm MDF door with 90mm shaker design
- Painted in a super smooth 'Silk' polyester paint to front, back and all edges
- Drawer fronts are a solid slab design
- Doors and drawers 18.5mm thick



Sherborne



- 20mm thick, square solid Ash shaker door with 105mm wide stiles and rails and V joint detail to the frame
- Flat Ash veneered centre panel
- Grain structure visible through painted surface

ALSO AVAILABLE IN

✓ Our primed option so that you can paint your new kitchen in any colour your heart desires!



202

Solva



- 20mm thick, square solid Ash wide frame door with 105mm wide stiles and rails with V joint detail to frame
- Chamfered moulding to the inside edge around a flat Ash veneered centre panel
- Drawer fronts up to 175mm are a solid slab design, drawer fronts 283mm and higher are a shaker design
- Grain structure visible through painted surface

ALSO AVAILABLE IN

- ✓ Our primed option so that you can paint your new kitchen in any colour your heart desires!
- ✓ Natural Oak is the perfect way to create a true country classic



Perfect Pairings

CHOOSING YOUR PERFECT HANDLES

When choosing your kitchen handles, you will want to make sure that they reflect your personality and enhance your kitchen style.

To see more of our handle advice and options, please visit our website.




Brecon Cup, Curved Pull and Knob



Hexagonal T-Bar and Handle



Edge Straight Handle



Metallic Edge, Pull and Bar Handle



Henley Knurled Knob and Bar Handle



Calgary Pull, Knob and Cup Handle



Monmouth Cup and Knob Handle



Modern T Pull and Double T-Pull Handle

Thinking inside of the box

OUR CABINETRY

How we live in our homes is evolving. Space-saving and easy to use storage solutions remain at the top of our wish lists, so we have torn up the rule book and opened the door to new opportunities.

Our cabinets are easy to use and offer you more space. By eliminating the need for old fashioned centre posts that appear inside most kitchen cabinets, we maximise every bit of available space and have increased the storage capacity by up to 30%!

Why not take a look at your current kitchen to fully appreciate the aesthetic and practical benefits that our market leading cabinetry can bring to your home?



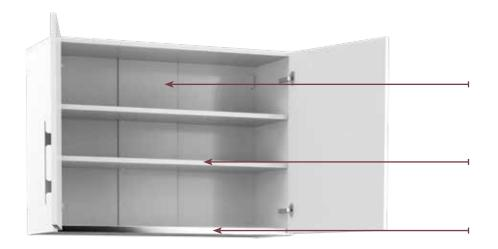
✓ Lifetime guarantee on all Blum moving parts



✓ 10-year warranty on cabinetry



√ 3-year warranty on door frontages and decor panels





No Centre Post

INCREASED SPACE, EASY ACCESS TO THE FULL WIDTH OF THE CABINET AND MORE USER FRIENDLY

Deeper Cabinets our standard wall cabinets offer 30% more storage capacity

Cabinet Rigidity

THE ALUMINIUM PROFILE PROVIDES
ADDED STABILITY AND SECURITY FROM
ITEMS FALLING OUT OF THE CABINET

Solid Cabinets

OUR CABINETS ARE BUILT TO LAST, WITH 18MM TOP AND BACK PANELS FOR ADDED STRENGTH AND STABILITY

No Centre Post

INCREASED SPACE, EASY ACCESS TO THE FULL WIDTH OF THE CABINET AND MORE USER FRIENDLY

Deeper Cabinets

OUR STANDARD BASE CABINETS OFFER
17% MORE USEABLE SHELF SPACE

Streamlined Hinge

SUPERIOR INLINE HINGE NOW OFFERS AN IMPROVED AESTHETIC VIEW

Cabinet Stability

SIX CABINET LEGS WITH SUPERIOR FIXINGS FOR INCREASED CABINET STRENGTH



Range Finder

AMALFI 48, 49, 112, 113, 114, 115 **ASHBOURNE** 82, 83, 104, 105, 146, 147 **BLOOMSBURY** 14, 15, 16, 17, 130, 131 CARNEGIE 42, 43, 135 DECO 112, 113, 136, 137 **HAMPTON** 52, 53, 138, 139, 152, 153 HARDWICK 22, 23, 24, 25, 36, 37, 38, 39, 84, 85, 86, 87, 148, 147 HATFIELD 72, 73, 74, 75 ITALIA 120, 121 KENSINGTON 20, 21, 40, 41 LARNA 110, 111, 116, 117 LIGNA 26, 27, 50, 51, 60, 61, 66, 67, 90, 91, 94, 95, 106, 107 LUMINA 26, 27, 54, 55, 108, 109, 122, 123 MADOC 48, 49, 54, 55, 56, 57, 58, 59, 60, 61, 62, 63, 64, 65, 66, 67, 116, 117 MARLBOROUGH 18, 19, 88, 89, 102, 103 MELROSE 154, 155 METALIX 26, 27, 50, 51, 56, 57, 60, 61, 66, 67, 90, 91, 106, 107 MILANO 26, 27, 50, 51, 54, 55, 56, 57, 60, 61, 62, 63, 64, 65, 72, 73, 74, 75, 90, 91, 94, 95, 106, 107, 108, 109, 122, 123 **OXWICH** 28, 29 **PADSTOW** 44, 45, 80, 81 ROMA 92, 93, 118, 119 SHERBORNE 134, 150, 151 SOLVA 46, 47, 76, 77, 78, 79, 132, 133 SUTTON 26, 27, 50, 51, 56, 57, 58, 59, 60, 61, 62, 63, 90, 91, 94, 95, 106, 107, 110, 111, 136, 137





Est. 1975. Made in the U.K.

masterclasskitchens.co.uk